



DarwinIA SILVER & GOLD Recap

DECEMBER 2023

In this factsheet, you'll find a breakdown of the most relevant data on our monthly seed capital allocation programme, DarwinIA SILVER and GOLD, in the last edition. Read on to discover the top 10 DARWINs that ranked highest in both levels and some interesting metrics about the edition.



The level where traders start building their track record

DarwinIA SILVER Breakdown

Participants at the end of the month





Participants receiving a seed capital allocation

Participants receiving an allocation in their

1st month's participation



TOTAL SEED CAPITAL ALLOCATED

PARTICIPANT NATIONALITIES

TOP 3 COUNTRIES



98 COUNTRIES



SPAIN



UK



USA

Top **10 DARWINs** in **December** 2023

PLACE	DARWIN	MONTH RETURN	6M RETURN	6M DRAWDOWN	LATEST ALLOCATION	TRACK RECORD
# 1	GMCL	15.08 %	27.05 %	-2.69 %	€375,000	02/11/2023
# 2	НҮН	7.10 %	21.43 %	-2.09 %	€315,000	20/10/2023
#3	LADW	17.81 %	34.14 %	-5.08 %	€265,000	11/09/2023
# 4	XLCG	13.67 %	21.85 %	-4.17 %	€220,000	19/05/2023
# 5	GGPP	6.87 %	19.07 %	-3.05 %	€190,000	15/11/2023
# 6	PRV	10.65 %	16.36 %	-2.09 %	€165,000	19/09/2023
#7	ENHV	6.07 %	21.78 %	-4.48 %	€145,000	23/08/2023
#8	ZOU	4.78 %	26.22 %	-4.01 %	€130,000	03/01/2020
# 9	XSTR	8.92 %	20.64 %	-6.27 %	€115,000	15/08/2023
# 10	TLFH	5.66 %	24.23 %	-5.53 %	€105,000	10/10/2023

Special Mentions December 2023 SILVER ranking

Winner Best Best return

GMCL GMCL YUO

^{*} To check any historical performance please search by DARWIN in the ranking.

^{**} Past performance is not a reliable indication of future results.

Lowest

Recipient return in December 2023

ы

Median

3.53%



Highest



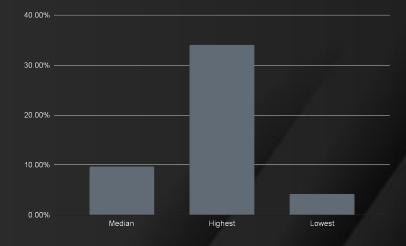


Lowest

-3.26% - DARWIN **KRVA**



Still got an **allocation** of **€25k**



6M Recipient Return through December 2023

Highest

30.00%

Median

9.65%



Highest

34.14% - DARWIN **LADW**



Lowest

4.18% - DARWIN **LTUB**



Still got an **allocation** of **€25k**

6M Recipient Drawdown through December 2023



Median

-5.75%

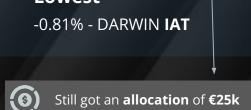


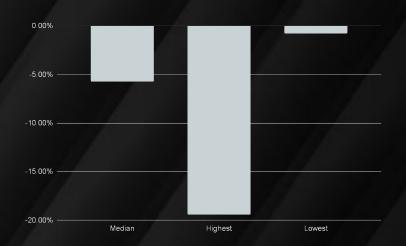
Highest

-19.48% - DARWIN **AEWU**



Lowest







The level where traders thrive outperforming the market month

DarwinIA GOLD Breakdown

Participants at the end of the month





€4,725,000



Participants receiving a seed capital allocation

TOTAL SEED CAPITAL **ALLOCATED**

PARTICIPANT NATIONALITIES

TOP 3 COUNTRIES





SPAIN



CHINA



UK

33 COUNTRIES

Top **10 DARWINs** in **December** 2023

PLACE	DARWIN	MONTH RETURN	LATEST ALLOCATION	TRACK RECORD
# 1	WEB	11.60 %	€500,000	08/07/2022
# 2	TVS	7.67 %	€350,000	07/10/2019
# 3	DWS	7.59 %	€275,000	30/10/2019
# 4	YFU	6.83 %	€210,000	26/05/2021
# 5	FFG	5.91 %	€165,000	05/10/2022
# 6	RBE	5.21 %	€135,000	25/11/2022
#7	WNJ	5.08 %	€120,000	28/07/2020
# 8	NVI	5.05 %	€110,000	05/04/2019
# 9	ARF	5.05 %	€100,000	30/04/2018
# 10	ULC	4.98 %	€95,000	05/06/2020

Special Mentions December 2023 GOLD ranking

Winner Best Best Biggest assignment

WEB DAE WEB VJZ

Recipient return in December 2023



Median

2.87%



Highest

11.60% - DARWIN **WEB**

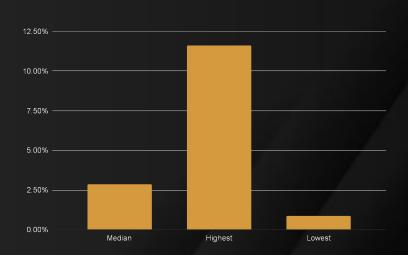


Lowest

0.89% - DARWIN **NVD**



Still got an **allocation** of **€50k**



View full ranking





Thank you for reading the highlights of **DarwinIA SILVER and GOLD** in the last month. We strive to provide you with the most valuable and up-to-date information, and we appreciate your interest and support.

We look forward to sharing more exciting updates with you next month!

Remember to share your success









darwinex.com

CFDs are complex instruments and come with a high risk of losing money rapidly due to leverage. **60% of retail investor accounts lose money when trading CFDs with this provider.** You should consider whether you understand how CFDs work and whether you can afford to take the high risk of losing your money. Past performance is not an indicator of future results.

Seed capital allocations in DarwinlA SILVER and GOLD are virtual (also called notional) allocations. You can read more about them here.

The Darwinex® brand and the Darwinex.com domain are commercial names used by Tradeslide Trading Tech Limited, a company regulated by the Financial Conduct Authority (FCA) in the United Kingdom with FRN 586466, with company registration number 08061368 and registered office in Acre House, 11-15 William Road, London NW1 3ER, UK. and by Sapiens Markets EU Sociedad de Valores SA, a company regulated by the Comisión Nacional del Mercado de Valores (CNMV) in Spain under the number 311, with CIF A10537348 and registered office in Calle de Recoletos, 19, Bajo, 28001 Madrid, Spain.